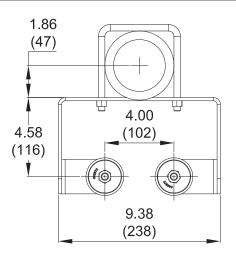
3" & 4" Non-Clog Pumps

# DEMING® www.cranepumps.com

#### Demersible Chopper Pumps



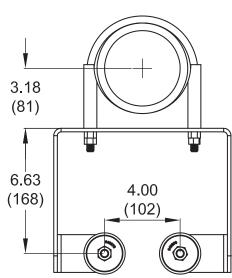
1.86 (48) 4.00 (102) 5.58 (142) 9.38 (238) inches (mm)

# 3x3 Stainless P/N: 134200

Used with BAF 3x3: P/N 134202 For Use with Cast or Ductile Iron Discharge Pipe

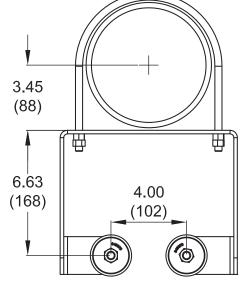
# 3x3 Stainless P/N: 134199

Used with BAF 3x3: P/N 134202 For Use with Steel Discharge Pipe



# 4x4 Stainless P/N: 131307

Used with BAF 4x4: P/N 128281 For Use with Cast or Ductile Iron Discharge Pipe



### 4x6 or 6x6 Stainless

P/N: 131308

Used with BAF 4x6: P/N 128280 Used with BAF 6x6: P/N 139202

For Use with Cast or Ductile Iron Discharge Pipe

The intermediate guide rail support is required for every 13 feet (14m) of guide rail.

Mount the intermediate between each section of guide rail pipe, by inserting each pipe over the nipples of the intermediate. Next secure the intermediate to the discharge piping. Be sure to keep the guide rails from warping and keep them parallel and perpendicular.

SECTION 42B PAGE 84 DATE 11/18



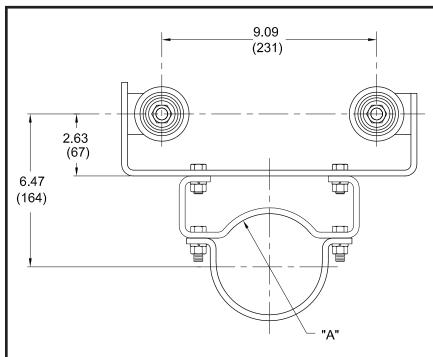
**PUMPS & SYSTEMS** 

4" Chopper Pumps

(mm)



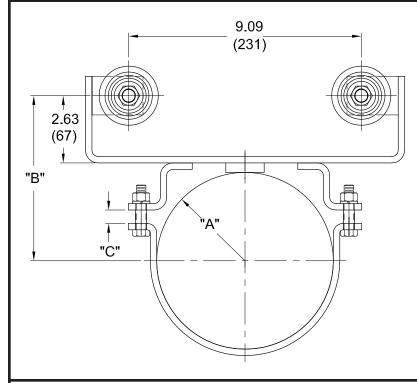
#### **Demersible Chopper Pumps**



4" (102) Stainless P/N: 111432

For Steel Pipe [A = 4.50" (114) O.D.] Used with BAF-4 P/N's; 087315 and 087316

For Cast Iron or Ductil Iron Pipe [A = 4.80" (121) O.D.] Used with BAF-4 P/N's; 087315 and 087316



4" (102) Stainless with 6" (152) Pipe P/N: 111433

For Steel Pipe A = 6.63" (168) DIA

B = 6.31" (160) C = 0.25" (6.4)

Used with BAF-4 P/N's; 087315 and 087316

For Cast Iron or Ductil Iron Pipe

A = 6.90" (175) DIA

B = 6.45" (164)

C = 0.52" (13)

Used with BAF-4 P/N's; 087315 and 087316

The intermediate guide rail support is required for every 13 feet (14m) of guide rail.

Mount the intermediate between each section of guide rail pipe, by inserting each pipe over the nipples of the intermediate. Next secure the intermediate to the discharge piping. Be sure to keep the guide rails from warping and keep them parallel and perpendicular.



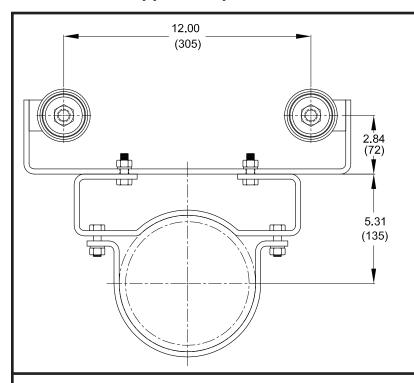
#### **PUMPS & SYSTEMS**

SECTION 42B PAGE 85 DATE 2/18

6" Chopper Pumps



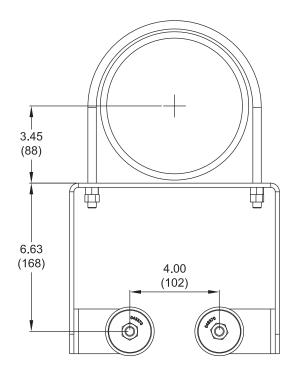
#### Demersible Chopper Pumps



inches (mm)

### 6" (152) Stainless P/N: 111434

For Steel, Cast Iron or Ductil Iron Pipe [6.90" (175) O.D.] Used with BAF-6 P/N's; 091550 and 091551



# 6x6 or 4x6 Stainless P/N: 131308

Used with BAF 4x6: P/N 128280 Used with BAF 6x6: P/N 139202 For Use with Cast Iron or Ductile Iron Discharge Pipe

The intermediate guide rail support is required for every 13 feet (14m) of guide rail.

Mount the intermediate between each section of guide rail pipe, by inserting each pipe over the nipples of the intermediate. Next secure the intermediate to the discharge piping. Be sure to keep the guide rails from warping and keep them parallel and perpendicular.

SECTION 42B PAGE 86 DATE 2/18



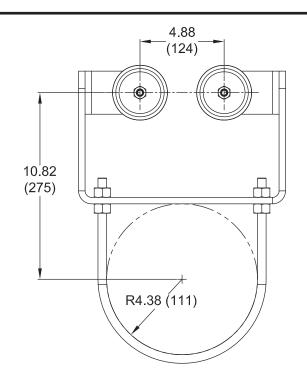


8" Non-Clog Pumps

(mm)



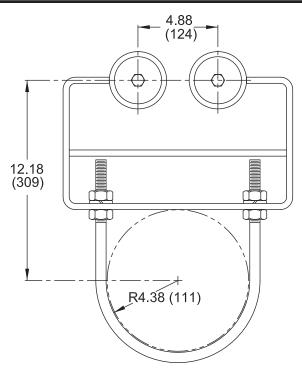
#### **Demersible Chopper Pumps**



P/N: 139286

8x8

For Steel or Wrought Iron Pipe [8.62" (219) O.D.] Used with BAF-8x8 P/N; 139203



8" (203) Steel P/N: 085034F

For Steel Pipe [8.62" (219) O.D.] Used with BAF-8 P/N's; 082110 and 082110D

The intermediate guide rail support is required for every 13 feet (14m) of guide rail.

Mount the intermediate between each section of guide rail pipe, by inserting each pipe over the nipples of the intermediate. Next secure the intermediate to the discharge piping. Be sure to keep the guide rails from warping and keep them parallel and perpendicular.



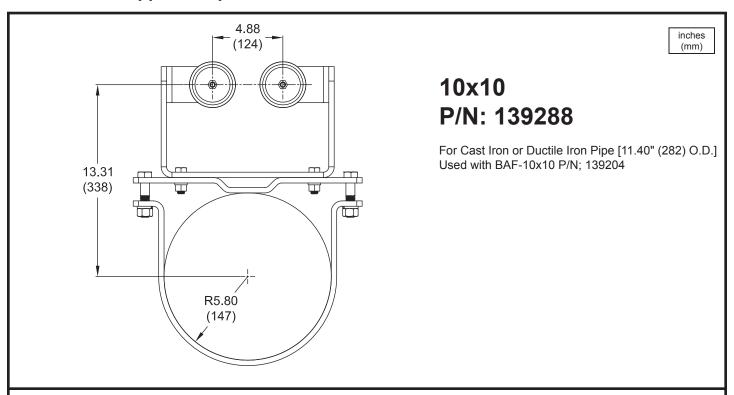
**PUMPS & SYSTEMS** 

SECTION 42B PAGE 87 DATE 4/19

10" Non-Clog Pumps



#### **Demersible Chopper Pumps**



The intermediate guide rail support is required for every 13 feet (14m) of guide rail.

Mount the intermediate between each section of guide rail pipe, by inserting each pipe over the nipples of the intermediate. Next secure the intermediate to the discharge piping. Be sure to keep the guide rails from warping and keep them parallel and perpendicular.

SECTION 42B PAGE 88 DATE 4/19

